



Dose Matters.

Deliver a targeted dose to tumor with unmatched radiation per microsphere*



Mechanism of action = radiation


THERASPHERE IS UNIQUELY ENGINEERED TO HAVE **UNMATCHED RADIATION PER MICROSPHERE** (RPM), MAXIMIZING LETHAL HITS TO TUMOR DNA AND DRIVING TUMOR CELL DEATH

TheraSphere Y-90 Glass Microsphere



Radiation is **embedded within** the glass matrix, providing **greater RPM**

Y-90 Resin Microsphere



Radiation is **only coated** onto the surface area of the resin sphere¹, **limiting RPM**

THERASPHERE Y-90 GLASS MICROSPHERES MAINTAIN A HIGHER RPM OVER TIME

With unmatched RPM, TheraSphere maximizes repetitive and cumulative radiation exposure to tumor cells to achieve complete pathological necrosis (CPN) at ablative doses



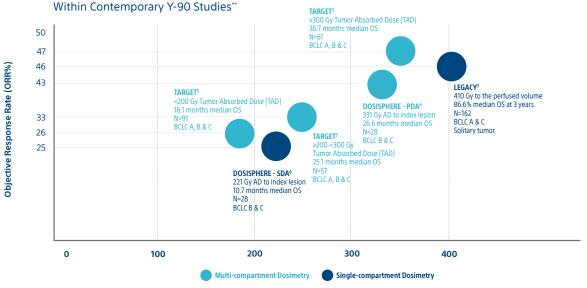
Deliver proven, durable outcomes

TheraSphere **has demonstrated** tumor absorbed dose to overall tumor response and survival correlation

KEY NOTABLE TRIALS, DOSISPHERE-01 AND TARGET CONFIRMED THE IMPORTANCE OF **OPTIMAL DOSING. TARGET DEMONSTRATED** AN ASSOCIATION BETWEEN TUMOR ABSORBED DOSE AND

BOTH TUMOR RESPONSE AND OVERALL SURVIVAL.

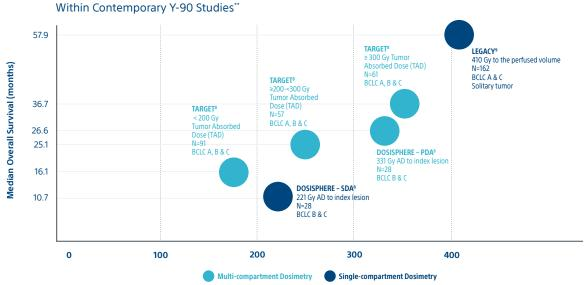




Absorbed Dose (Gy)

DOSISPHERE-01 DEMONSTRATED A 16-MONTH **IMPROVEMENT OF OVERALL SURVIVAL** IN ADVANCED HCC PATIENTS WHO RECEIVED A PERSONALIZED THERASPHERE DOSE AS COMPARED TO THE CONTROL ARM'

ABSORBED DOSE AND OVERALL SURVIVAL RELATIONSHIP: GLASS



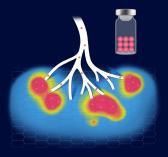
Absorbed Dose (Gy)

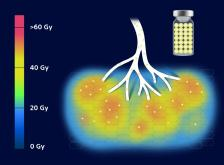
Designed for targeted delivery and control

DOSES COMPRISED OF FEWER SPHERES AND **HIGHER RADIATION PER MICROSPHERE** (RPM) SPARE MORE NORMAL TISSUE

Pre-clinical study using TheraSphere Y-90 Glass Microspheres confirmed treatments at or before 8 days post calibration decreases normal liver toxicity¹⁰

More healthy tissue spared with higher RPM and fewer spheres





More healthy tissue exposed with lower RPM and more spheres

4 days post calibration

12 days post calibration

UNMATCHED RPM OF THERASPHERE PRESERVES TUMOR-TO-NORMAL RATIO

Dose distribution retrospectively investigated using Simplicit⁹⁰Y[™] to analyze SPECT/CT images and calculate tumor-to-normal ratio (TNR)¹¹

Variable	TheraSphere Y-90 Glass Microspheres	Y-90 Resin Microspheres	P value
Tc99m MAA TNR	3.47 ± 3.33	3.22 ± 3.04	0.08
Realized TNR	3.07 ± 1.68	2.24 ± 1.21	0.01
Perfused volume (mL)	439.4 ± 379.8	437.6 ± 225.1	0.49
Total liver volume (mL)	1775.9 ± 658.1	1667.4 ± 488.3	0.23
Percent liver treated	23.6% ± 13	26.0% ± 9.4	0.20

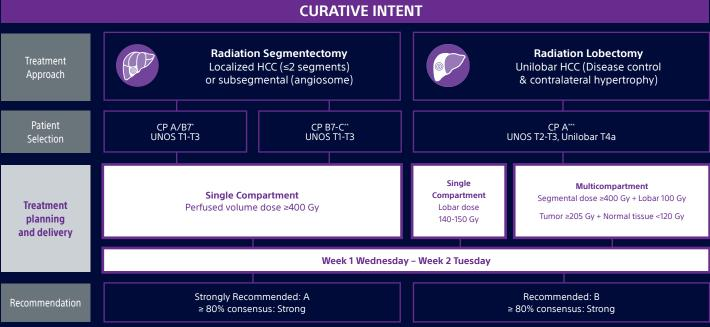


Simplicit⁹⁰Y™ personalized dosimetry software, developed exclusively for TheraSphere, enhances consistency and efficiency of dosing calculations. The software enables visualization of prospective dose distribution and assessment of the absorbed dose delivered.

Latest dosing recommendations

DOSIMETRY STEERING COMMITTEE RECOMMENDATIONS INFLUENCED BY THERASPHERE DATA³

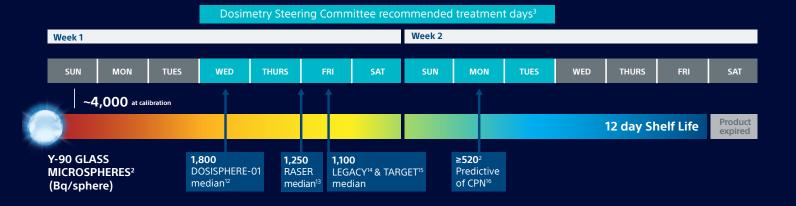
Based on published data and consensus from an international, multidisciplinary group of Y-90 thought leaders



*Select B7 **May consider CP B7-C (rare scenario) if bridging/downstaging to transplant and segmental infusion possible. ***Unresectable due to inadequate FLR, biologic test of time, tumor retraction from hepatic vein/IVC, surgical delay or definitive treatment.

THERASPHERE **OUTCOMES ACHIEVED** WITHIN RECOMMENDED TREATMENT DAYS

Radiation per microsphere (RPM) across TheraSphere Y-90 Glass Microspheres clinical data



See the latest



dosing consensus

Contact your TheraSphere Consultant or visit www.TheraSphere.com to learn more

- Grosser OS, Ruf J, Pethe A, Kupitz D, Wissel H, Benckert C, Pech M, Ricke J, Amthauer H. Urinary Excretion of Yttrium-90 after Radioembolization with Yttrium-90-Labeled Resinbased Microspheres. Health Phys. 2018 Jan;114(1):58-63. doi: 10.1097/HP.000000000000734. PMID: 29049048.
- Radiation per microsphere (RPM) is a number that refers to the specific activity (SA) of a microsphere (Bq/Sphere). The RPM for TheraSphere is calculated based on targeted values and process means. Actual RPM can vary between microspheres. All numbers as of Noon Eastern Time. Ref Technical Report 97124387.
- Salem, R., Padia, S.A., Lam, M. et al. Clinical, dosimetric, and reporting considerations for Y-90 glass microspheres in hepatocellular carcinoma: updated 2022 recommendations from an international multidisciplinary working group. Eur J Nucl Med Mol Imaging 50, 328–343 (2023). https://doi.org/10.1007/s00259-022-05956-w
 SIR-Spheres® Y-90 Resin Microspheres IFU https://www.sirtex.com/media/169247/ssl-us-14-sir-spheres-microspheres-ifu-us.pdf. Data on file.
- ORR measured in total perfused tumor by mRECIST, 70.8% ORR for the target lesion and 61.7% ORR for all lesions. Lam, Marnix. A Global Study of Advanced Dosimetry in the Treatment of Hepatocellular Carcinoma with Yttrium-90 Glass Microspheres: Analyses from the TARGET Study. Presented at SIR. March 25, 2021.
- 13. Own Measurement of Hepatocellular Carcinoma with Yttrium-90 Glass Microspheres: Analyses from the TARGET Study, Presented at SIR. March 25, 2021.

 14. Standard dosimetry arm (SDA) in DOSISPHERE received 120 +/- 20 Gy to the perfused lobe. Personalized dosimetry arm (PDA) had goal of 5/- 205 Gy to the index lesion, 250-300 Gy if possible and limit non-tumor tissue dose to c+/- 120 Gy. Survival and response were measured in the intention to treat (ITT) and modified (ImT) populations. Mean Absorbed Dose to perfused liver was 331.1±131.5 for PDA Arm, and 221.3±139.4 for SDA Arm. Garin E, et al. Personalised versus standard dosimetry approach of selective internal radiation therapy in patients with locally advanced hepatocellular carcinoma (DOSISPHERE-01): a randomised, multicentre, open-label phase 2 trial. Lancet Gastroenterol Hepatol. 2021;6(1):17-29. doi:10.1016/S2468-1253(20)30.290-9.

 15. LEGACY reported three-year survival rate of 86.6%. Primary confirmed response rate of 72.2% by mRECIST and 46.3% by RECIST 1.1 and best response rate of 88.3% by mRECIST. Salem R, Johnson GE, Kim E, Riaz A, Bishay V, Boucher E, Fowers K, Lewandowski R, Padia SA, Vttrium-90 Radioembolization for the Treatment of Solitary, Unresectable Hepatocellular Carcinoma: The LEGACY Study. Hepatology. 2021 Mar 19. doi: 10.1002/hep.31819.

 15. Landard SIR. March 25, 2021. 70.8% ORR for the target lesion and 61.7% ORR for all lesions and best response rate of 88.3% by mRECIST 11. Salem R, Johnson GE, Kim E, Riaz A, Bishay V, Boucher E, Fowers K, Lewandowski R, Padia SA Vttrium-90 Radioembolization for the Treatment of Hepatocellular Carcinoma with Yttrium-90 Glass Microspheres: Analyses from the TARGET Study. Presented at SIR. March 25, 2021. 70.8% ORR for the target lesion and 61.7% ORR for all lesions and best response rate of 88.3% by mRECIST 11. Salem R, Johnson GE, Kim E, Riaz A, Bishay V, Boucher E, Fowers K, Lewandowski R, Padia SA Yttrium-90 Radioembolization for the Tereatment of Solitary, Unresectable Hepatocellular Carcinoma:

- Tourig 5., Citer). A related in the transfer of the transfer

- TheraSphere™ Y-90 Glass Microspheres TARGET Study. Data on file.
 TheraSphere™ Y-90 Glass Microspheres TARGET Study. Data on file.
 Montazeri SA, De la Garza-Ramos C, Lewis AR, Lewis JT, LeGout JD, Sella DM, Paz-Fumagalli R, Devcic Z, Ritchie CA, Frey GT, Vidal L, Croome KP, McKinney JM, Harnois D, Krishnan S, Patel T, Toskich BB. Hepatocellular carcinoma radiation segmentectomy treatment intensification prior to liver transplantation increases rates of complete pathologic necrosis: an explant analysis of 75 tumors. Eur J Nucl Med Mol Imaging. 2022 Sep;49(11):3892-3897. doi: 10.1007/s00259-022-05776-y. Epub 2022 Apr 20. PMID: 35441860.

TheraSphere™ Yttrium-90 Glass Microspheres

TheraSphere "Yttrium-90 Glass Microspheres

INDICATION FOR USE: TheraSphere is indicated for use as selective internal radiation therapy (SIRT) for local tumor control of solitary tumors (1-8 cm in diameter), in patients with unresectable hepatocellular carcinoma (HCC), Child- Pugh Score A crimbis, well-compensated liver function, no macrovascular invasion, and good performance status. CONTRAINIDICATIONS: TheraSphere is contraindicated in patients; workset in patients receiving the patients received in patients receiving the patients received in the foliation of the destroint of the langs. Radiation pneumonits has been seen rately in patients receiving doses to the lungs that could result in delivery of greater than 16.5 mCl (0.6 dig) of 1-901 to the lungs that could result in delivery of greater than 16.5 mCl (0.6 dig) of 1-901 to the lungs that could result in delivery of greater than 16.5 mCl (0.6 dig) of 1-901 to 1-901

Simplicit90Y™ Personalized Dosimetry Software

Intended Use (US Only): Simplicit90/* is intended to be used by trained medical professionals for TheraSphere to pre-treatment dosimetry planning and post-treatment dosimetry evaluation following Y90 treatment. Simplicit90/* is a medical image and information management system that is intended to receive, transmit, store, retrieve, display and process digital medical images, as well as create, display and print reports from those images. The medical modalities of these medical imaging systems include, but are not limited to, CT, MRI, SFECT and FET. Simplicit90Y provides the user with the means to display, register and fuse medical images from multiple modalities. Simplicit90Y provides tools to create, transform, and modify contours for the user to define objects in medical image volumes for use in TheraSphere pre-treatment dosimetry planning and for post-treatment dosimetry include, but are not limited to, tumors and normal tissues. For post-Virtium-90 (Y90) treatment, Simplicit90Y should only be used for the retrospective determination of dose and should not be used to prospectively calculate dose or for the case where there is a need for retreatment using Y90 microspheres.

not be used to prospectively calculate dose or for the case where there is a need for ferteatment using Y90 microspheres.

Indication for Use (US Only): Simplicit90Y is a standalone software device that is used by trained medical professionals as a tool to aid in evaluation and information management of digital medical images. Simplicit90Y supports the reading, rendering and display of a range of DICOM compliant imaging and related formats including but not limited to CT, PT, NM, SPECT, MR, SC, RTSS. Simplicit90Y enables the saving of sessions in a proprietary format as well as the export of formats including CSV and PDF files. Simplicit90Y is indicated, as an accessory to TheraSphere, to provide pre-treatment dosimetry planning support including Lung Shunt Fraction estimation (based on planar scintigraphy) and liver single-compartment MIRDs schema dosimetry, in accordance with TheraSphere labelling. Simplicit90Y provides tools to create, transform, and modify contours/Regions of Interest for calculation of Lung Shunt Fraction and Perfused Volume. Simplicit90Y in indicated for post-treatment dosimetry and evaluation following Yttrium-90 (Y-90) microsphere treatment. Simplicit90Y provides tools to create, transform, and modify contours/ Regions of Interest for the user to define objects in medical image volumes to support TheraSphere post-Y-90 treatment calculation and evaluation. The objects include, but are not limited to, tumors and normal tissues, and liver volumes. Simplicit90Y is indicated for registration, fusion display and review of medical images allowing medical professionals to incorporate images, such as CT, MRI, PET, CBCT and SPECT in TheraSphere of the registration, fusion display and review of medical images allowing medical professionals to incorporate images, such as CT, MRI, PET, CBCT and SPECT in TheraSphere vitrium-90 (Y-90) treatment planning and post-Y-90 treatment evaluation for post-Y-90 treatment planning and post-Y-90 treatment dose or for the case where there is a need for retreatment

TheraSphere is a registered trademark of Theragenics Corporation used under license by Boston Scientific Medical Device Limited, a wholly owned indirect subsidiary of Boston Scientific Corporation. Simplicit90Y™ is a registered trademark of Boston Scientific Corporation. All trademarks are the property of their respective owners.



Peripheral Interventions

300 Boston Scientific Way Marlborough, MA 01752-1234 www.bostonscientific.com

To order product or for more information contact customer service at 1.888.272.1001.

© 2024 Boston Scientific Corporation or its affiliates. All rights reserved.

PI-1165103-AC