LumiCoil™ Platinum Fiducial Marker





Expanding Innovation in EUS

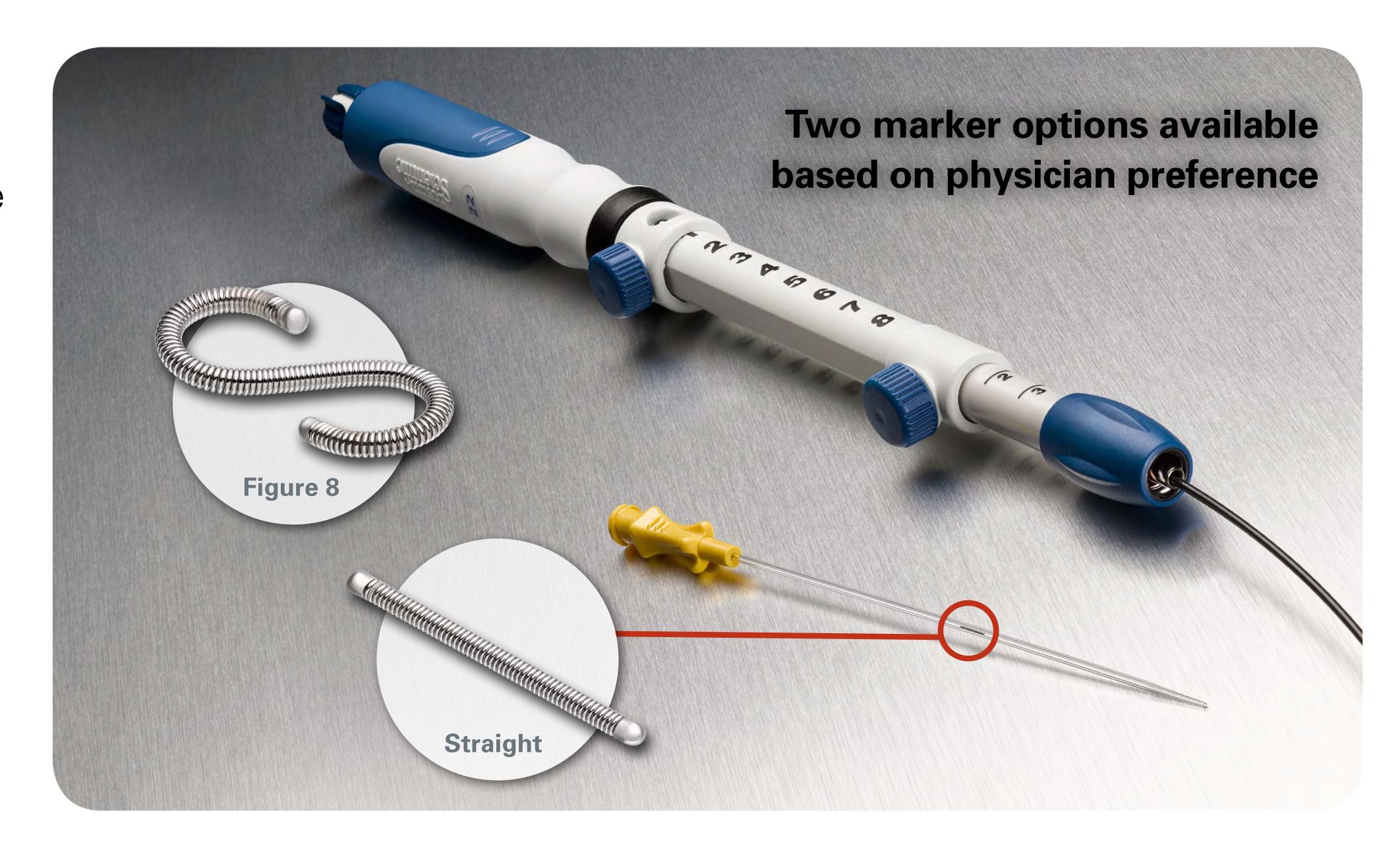
Ordering Information and Additional Resources



Introducing the LumiCoil Platinum Fiducial Marker

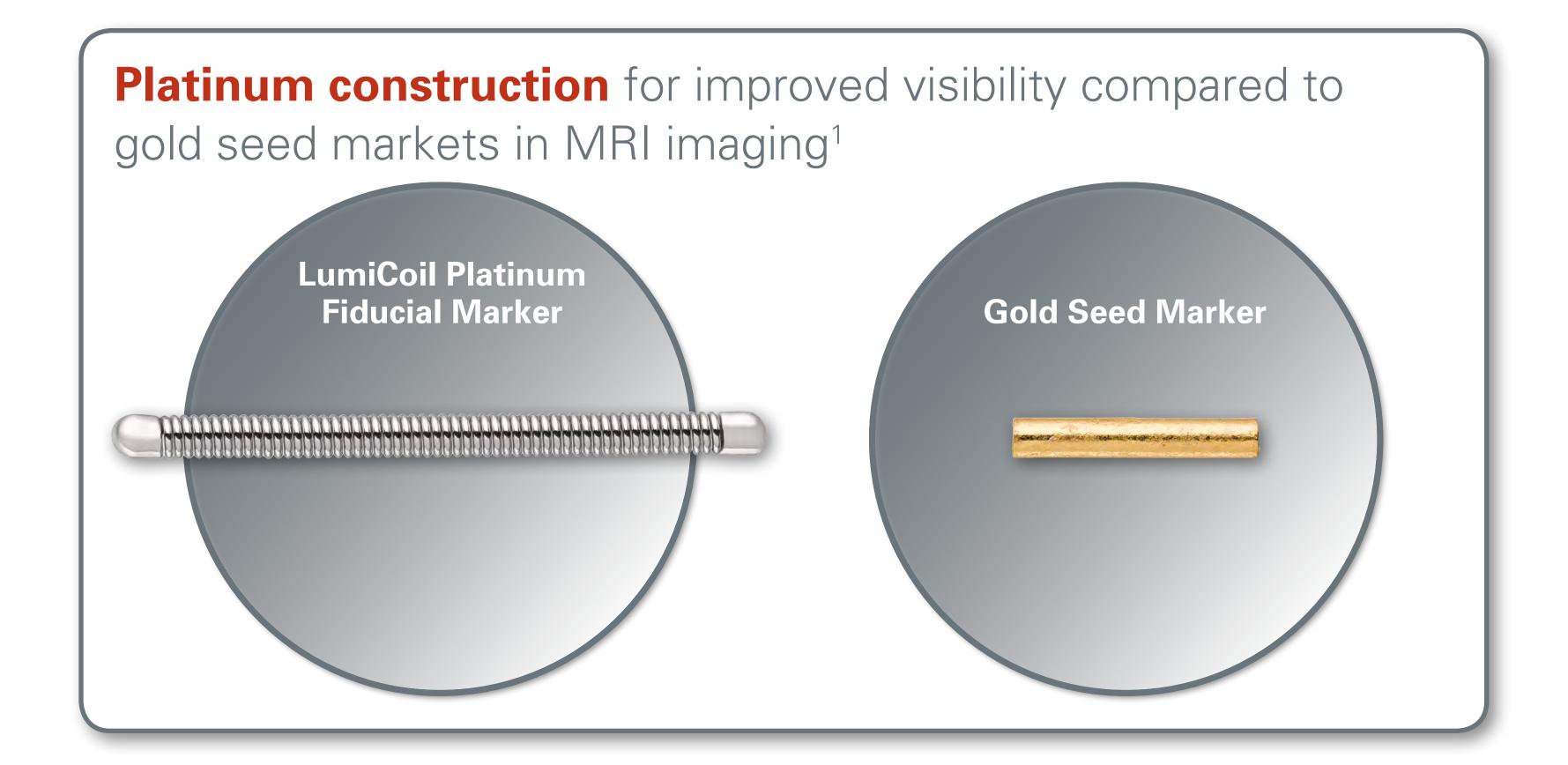
The Boston Scientific LumiCoil Platinum Fiducial Marker features **platinum** construction designed for clear visibility in CT, X-Ray, EUS, CBCT, and MRI procedures.* The use of fiducials may lead to more accurate targeting in delivery of radiation.

- Indicated to mark soft tissue for future radiation therapy procedures
- Compatible with the widely used Expect[™] Slimline
 (SL) 22ga EUS Needle





Features of LumiCoil™ Platinum Fiducial Marker

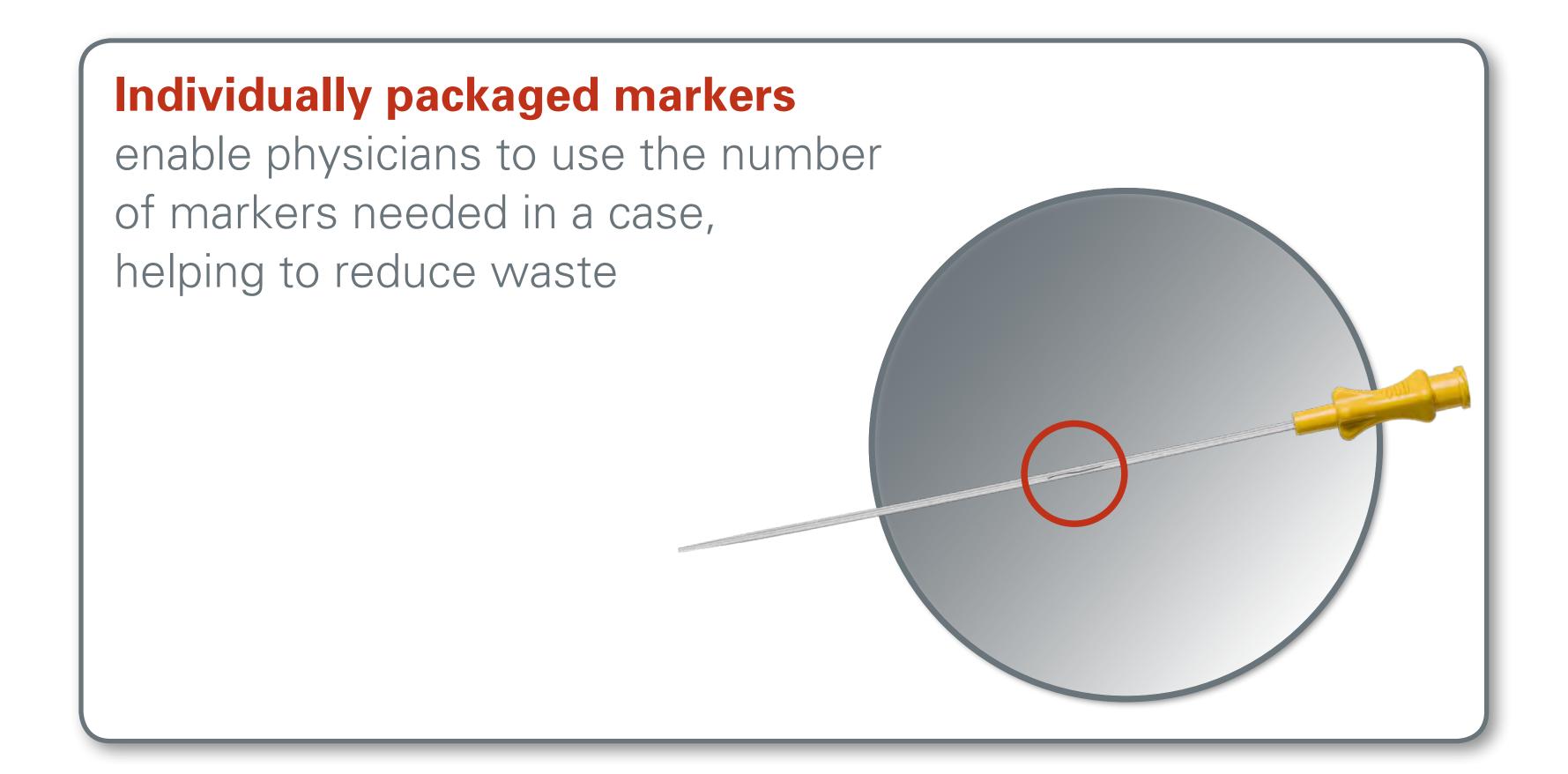



The figure 8 configuration folds upon deployment, designed to potentially increase anchoring in tissue compared to straight markers*

The figure 8 configuration is also designed to deliver improved visibility in CBCT over IBA's

Visicoil™ and the Beacon™ FNF

Needle gold marker of similar size (22Ga compatible, 5mm length).*



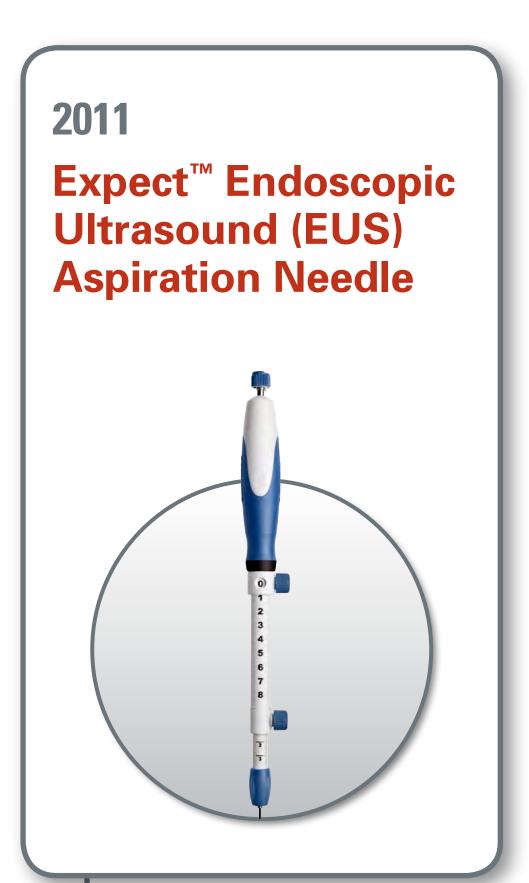


*Data on File; Bench tests may not necessarily be indicative of clinical performance

**Luer loading option for straight configuration only.



Expanding Innovation in EUS



2015


"Cold" AXIOS™ Stent & Delivery System*

- Providing an endoscopic treatment option as a potential alternative to surgery for patients suffering from pancreatic pseudocysts and WON.
- The first 510(k) cleared metal stent indicated for pancreatic pseudocyst and walled-off necrosis (>/= 70% fluid content) drainage and removal after drainage.

2016

Acquire[™] **FNB Device**

- May reduce the need for repeat procedures
- Franseen needle tip is designed to capture larger biopsy samples



2016

AXIOS Electrocautery Enhanced Stent & Delivery System*

 Proprietary one-step combined diathermic ring and cut-wire for easy access into target tissue.



2011 2012 2014 2016 2017 2018 FUTURE INNOVATION

2012
Expect
19ga
Flex EUS
Aspiration
Needle



2017

walled-off necrosis (≥70% fluid content) or the biliary tract.

Expect Slimline Needle Expanded Applications in the U.S.,

including the delivery of injectable materials (fluids) or fiducials into tissue or for passage of accessory devices.



2018
LumiCoil
Platinum
Fiducial
Markers



*The AXIOS Stent and Delivery System and the AXIOS Electrocautery Enhanced Stent and Delivery System Indications for Use:

U.S.: The AXIOS Stent and Delivery System and the AXIOS Electrocautery Enhanced Stent and Delivery System is indicated for use to facilitate transgastric or transduodenal endoscopic drainage of symptomatic pancreatic pseudocysts ≥ 6cm in size and walled-off necrosis ≥ 6cm in size with ≥ 70% fluid content that are adherent to the gastric or bowel wall. Once placed, the AXIOS Stent functions as an access port allowing passage of standard and therapeutic endoscopes to facilitate debridement, irrigation and cystoscopy. The stent is intended for implantation up to 60 days and should be removed upon confirmation of pseudocyst or walled-off necrosis resolution.

Europe: The AXIOS Stent and Electrocautery Enhanced Delivery System & the AXIOS Stent and Delivery System are indicated for use to facilitate transgastric or transduodenal endoscopic drainage of a pancreatic pseudocyst,

Ordering Information

Product Description	Order Number	GTIN	Fiducial OD	Fiducial Length	Differentiator	Box Configuration
Lumicoil Platinum Fiducial Marker	M00553831	08714729972877	0.018"	5mm	Straight	3
Lumicoil Platinum Fiducial Marker	M00553841	08714729972891	0.018"	10mm	Figure 8	3



Additional Resources



Download the **Product Catalog**

PRODUCT CATALOG ►



Visit www.BostonScientific.com/Gastro


for information about Boston Scientific devices, services and solutions

WWW.BOSTONSCIENTIFIC.COM/GASTRO ►



Visit **EndoSuite.com** to watch various educational EUS programs, case studies, and lectures

ENDOSUITE.COM



FOLLOW US ON TWITTER



1. Vimoj J. Nair, MD et al. Feasibility, detectability and clinical experience with platinum fiducial seeds for MRI/CT fusion and real-time tumor tracking during CyberKnife® stereotactic ablative radiotherapy. Jour. of Radiosurgery and SBRT, Vol. 3, pp. 315-323.

All images owned by Boston Scientific.

All trademarks are the property of their respective owners.

Indications, Contraindications, Warnings and Instructions for Use can be found in the product labeling supplied with each device.

Caution: US Federal law restricts this device to sale by or on the order of a physician.

CAUTION: The law restricts these devices to sale by or on the order of a physician. Information for the use only in countries with applicable health authority registrations. Material not intended for use in France.

Products shown for INFORMATION purposes only – not meant as a promotion or offer for sale – certain components are pending CE Mark, not available for sale in the European Economic Area (EEA).



Advancing science for life™

Boston Scientific Corporation 300 Boston Scientific Way Marlborough, MA 01752-1234 www.bostonscientific.com/gastro www.EndoSuite.com

Ordering Information 1.888.272.1001

©2018 Boston Scientific Corporation or its affiliates. All rights reserved.

ENDO-522110-AA January 2018