

EMBLEM[™] S-ICD SYSTEM

Subcutaneous Implantable Defibrillator

ImageReady™

The EMBLEM S-ICD System offers **ImageReady MRI-conditional scan capabilities** and INSIGHT[™] technology with **SMART Pass** to further reduce inappropriate shock rates due to TWOs.

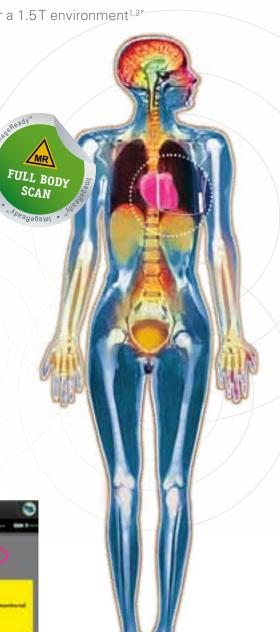
EMBLEM S-ICD is ImageReady

EMBLEM S-ICD provides **full-body**, **MRI-conditional** scan capabilities for a 1.5T environment^{1,2*}

*When conditions of use are met

- √ 1.5T MR-conditional
- ✓ Automatic MRI Timeout Mode
- ✓ No exclusion zones
- ✓ No time limitations during MRI scan^{1,2}
- ✓ No patient restrictions
- ✓ Simple programmer interface
- ✓ Dedicated MRI report for clinic documentation
- ✓ MRI mode viewable on LATITUDE™

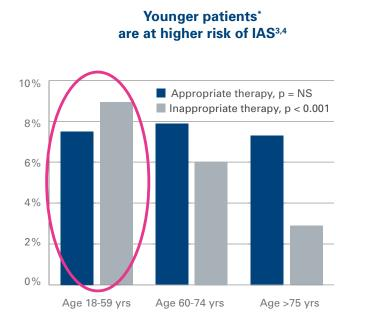




EMBLEM[™] S-ICD SYSTEM

SMART Pass

Advanced INSIGHT™ with SMART Pass technology provides superior arrhythmia discrimination



S-ICD is excellent at appropriately identifying (and not shocking) Afib/SVT in the conditional zone

Inappropriate Therapy Rate

(% of Patients, 360 days)



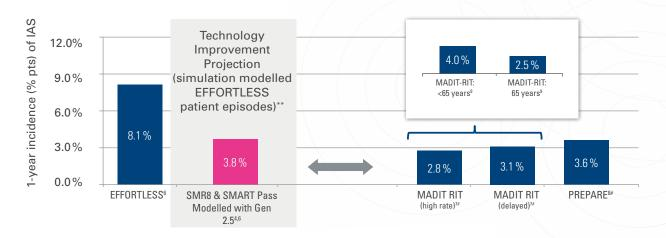
N = 5539 primary prevention; Men FU: 3.1 \pm 2 year; Younger age associated with a greater risk of IAS** * <65 (10-15 years life expectancy) as defined by ESC Guidelines for Management of Atrial Fibrillation, 2011</p>

Reported Inappropriate shock rates and projected technology impact*

*as determined via modelled projections



SMART Pass technology reduced T-wave oversensing (TWOS) by 82% compared to the Gen 1 S-ICD and 71% compared to the EMBLEM S-ICD4



Note: SMART Pass will be automatically disabled when measured ECG amplitudes are <0.5mV

- * % reduction in IAS was applied to IAS episodes from EFFORTLESS to get a modelled reduction rate
- 1. EMBLEM MRI S-ICD A219 User manual 359481-001 EN EU 2015-11
- 2. EMBLEM MRI S-ICD A219: MRI Technical manual 359475-001 EN EU 2015-11
 3. Fauchier, L. et al. Effect of Age on Survival and Causes of death after primary prevention ICD implantation. Am J Cardiol 2015
- Theuns, D.A.M.J. et al. Evaluation of a High Pass Filter Designed to Reduce Oversensing in the S-ICD, HRS 2016; A806-01
 Gold, M. R., et al. (2011). "Head-to-Head Comparison of Arrhythmia Discrimination Performance of Subcutaneous and Trans Algorithms: The START Study." J Cardiovasc Electrophysiol. In press Epub, doi: 10.1111/j.1540-8167.2011.02199
- 6. Boersma, L. et al. Performance and outcomes in patients with the Subcutaneous Implantable Cardiac Defibrillator through Mid Term Follow-Up.
- The EFFORTLESS Study, HRS 2016.

 Moss A. et al. Reduction in Inappropriate Therapy and Mortality through ICD Programming, NEJM 2012; 367:2275-2283
- 8. Wilkoff B. et al. PREPARE, JACC 2008; 52:541-550
- 9. Biton Y. et al. Relationship between age and inappropriate implantable cardioverter-defibrillator therapy in MADIT-RIT. Heart Rhythm. 2015 Dec 19.

Graphic pictures might not represent the actual size of the displayed products. All trademarks are the property of their respective owners. CAUTION: Law restricts this device to sale by or on the order of a physician. Indications, contraindications, warnings and instructions for use can be found in the product labelling supplied with each device. Information for the use only in countries with applicable health authority product registrations. Not intended for distribution in France. CRM-401311-AA JUN2016 Printed in Germany by medicalvision.



www.bostonscientific.eu

© 2016 Boston Scientific Corporation or its affiliates. All rights reserved DINCRM0933GA